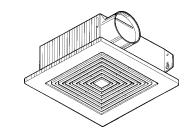
6393 Powers Avenue Jacksonville, Florida 32217-2298 P: 904.731.4711 / F: 904.737.8322 www.Jencofan.com

MODEL FF50 CEILING FAN





Simple installation and dependability make this odor and moisture removing fan a real value.

FEATURES

GRILL:

- Matte white polymeric blends well with any decor
- Torsion spring grill mounting no tools required

MOTOR:

- · Plug-in, permanently lubricated
- Polymeric blower wheel
- Snap in/out motor assembly for easy cleaning no screws to drive or drop

HOUSING:

- Compact, galvanized steel attaches easily to wall or ceiling joists
- Double strength mounting flanges with keyhole slots
- Removable wiring cover make connections away from tight corners
- · No electrical knockout to remove
- Polymeric duct fitting with tapered sleeve for easy, positive duct connection
- Quiet polymeric damper prevents cold backdrafts no metallic clatter

U.L. Listed for use in tub/shower enclosure with GFCI branch wiring.



JencoFan, div. of Soler & Palau Ventilation Group, certifies that the models shown herein are licensed to bear the AMCA Seal. The ratings shown are based on tests and procedures performed in accordance with AMCA Publication 211 (and AMCA Publication 311 if sound is also certified) and comply with the requirements of the AMCA Certified Ratings Program.



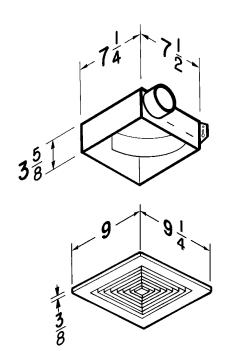
TYPICAL SPECIFICATION

Ventilator shall be Model FF50.

Ventilator shall have galvanized steel housing with double-strength mounting flanges. It shall be ducted vertically (horizontally) to a roof cap (wall cap).

Motor assembly shall be removable and permanently lubricated.

Air delivery shall be not less and sound levels no greater than listed. All air and sound ratings shall be certified by AMCA. Units shall be U.L. Listed.



AMCA LICENSED PERFORMANCE RATINGS

Model No.		CFM/S	ONES @ St	tatic Press H ₂ O)	ure (Ps - In	ches of	Volts	Watts	Nominal	Duct	Weight
		0.0	0.1	.125	.250	.375			RPM	Size	
	CFM	56	51	50	46	41	400	55	4700	3"	4 O lbs
FF50	Sones	3.4					120	55	1700	Round	4.2 lbs.

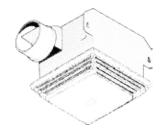
Performance ratings include the effects of inlet grill and backdraft damper in the airstream. Speed (RPM) shown is nominal. Performance is based on actual speed of test. The sound ratings are loudness values in fan sones at 5' (1.5m) in a hemispherical free field calculated per AMCA Std. 301. Values shown are for Installation Type B: free inlet fan sone levels. Performance shown is for Installation Type B: Free inlet, Ducted outlet.



6393 Powers Avenue Jacksonville, Florida 32217-2298 P: 904.731.4711 / F: 904.737.8322 www.Jencofan.com

MODEL FF80 CEILING FAN

SPECIFICATION SHEET



Dependable, high performance bathroom ventilation.

FEATURES

GRILL:

- Attractive grill conceals interior
- Matte white polymeric blends well with any decor
- Torsion spring grill mounting no tools required

MOTOR:

- · Plug-in, permanently lubricated
- · Centrifugal blower wheel

HOUSING:

- Rugged 26 gauge galvanized steel housing finished with electrically-bonded epoxy paint
- Sturdy key-holed mounting brackets for quick, accurate installation
- Tapered, polymeric duct fitting for easy, positive duct connection and no metallic clatter

U.L. Listed for use in tub/shower enclosure with GFCI branch wiring.



JencoFan, div. of Soler & Palau Ventilation Group, certifies that the models shown herein are licensed to bear the AMCA Seal. The ratings shown are based on tests and procedures performed in accordance with AMCA Publication 211 (and AMCA Publication 311 if sound is also certified) and comply with the requirements of the AMCA Certified Ratings Program.



TYPICAL SPECIFICATION

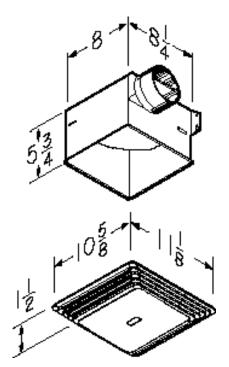
Ventilator shall be Model FF80.

Unit shall have steel housing with dual integral mounting brackets. It shall be ducted to a roof or wall cap.

Motor assembly shall have a centrifugal blower wheel, be removable and permanently lubricated.

Air delivery shall be no less and sound level no greater than listed. All air and sound ratings shall be certified by AMCA.

Unit shall be U.L. Listed.



AMCA LICENSED PERFORMANCE RATINGS

Model No.		CFM/S	ONES @ S	tatic Press H ₂ O)	ure (Ps - In	ches of	Volts	Watts	Nominal RPM	Duct Size	Weight
		0.0	0.1	.125	.250	.375			KPIVI	Size	
FF00	CFM	89	89	87	77	59	400	40	4000	4"	0.0 lbs
FF80	Sones	2.7	3.2	3.3	3.6	3.9	120	48	1280	Round	8.0 lbs.

Performance ratings include the effects of inlet grill and backdraft damper in the airstream. Speed (RPM) shown is nominal. Performance is based on actual speed of test. The sound ratings are loudness values in fan sones at 5' (1.5m) in a hemispherical free field calculated per AMCA Std. 301. Values shown are for Installation Type B: free inlet fan sone levels. Performance shown is for Installation Type B: Free inlet, Ducted outlet.



encoFa

Jacksonville, Florida 32217-2298 P: 904.731.4711 / F: 904.737.8322 www.Jencofan.com

CEILING MOUNT VENTILATORS FF100 & FF150



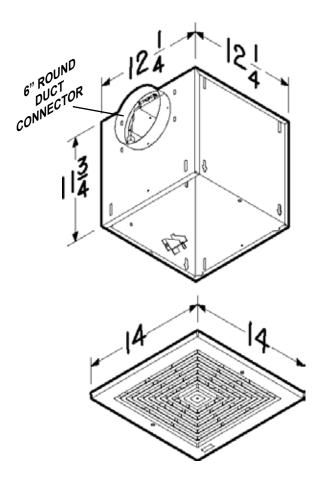
Ventilator shall have galvanized steel housing insulated with at least 1/2" of acoustic insulation. Housing to have adjustable mounting brackets.

SPECIFICATION SHEET

Automatic backdraft damper to be located within duct connector. Duct connector, blower assembly and wiring plate shall be adjustable for either horizontal or vertical installation.

Blower unit shall be removable from housing and will have a polymeric, dynamically balanced centrifugal-type blower wheel. Motor to be permanently lubricated and mounted with resilient anti-vibration mounts. RPM not to exceed number listed for each model.

Air delivery shall be no less and sound levels no greater than listed for each model. All air and sound ratings shall be certified by AMCA. Units to be cULus listed.



Incredibly reliable. Unbelievably guiet. Offering the CFM choices you need at the lowest sound levels in the industry.

FEATURES

GRILL:

- Conceals interior
- · Low profile styling blends with any decor
- White polymeric

BLOWER:

- Low RPM for quiet operation
- Resilient anti-vibration mounts
- · Dynamically-balanced, polymeric, centrifugal blower wheel for quiet, efficient performance
 • Permanently lubricated, thermally protected motor
- Plug-in motor rated at 120 VAC
- Designed for continuous operation

HOUSING:

- Rugged, 20 gauge galvanized steel
- 6" round duct connector
- 1/2" acoustic insulation inside
- May be installed in ceiling or wall (size permitting)
- 8-position mounting brackets for easy installation and greater adaptability to various mounting requirements
- Automatic backdraft damper located within duct connector
- Factory-shipped in horizontal discharge position easily converted to vertical discharge
- May be installed as an in-line ventilator with addition of accessory kit Model 961L

ACCESSORIES (purchase all separately):

- Model 961L In-line Adapter Plate
- Model RD1 Radiation Damper



JencoFan, div. of Soler & Palau Ventilation Group, certifies that the models shown herein are licensed to bear the AMCA Seal. The ratings shown are based on tests and procedures performed in accordance with AMCA Publication 211 (and AMCA Publication 311 if sound is also certified) and comply with the requirements of the AMCA Certified Ratings Program.



use over bathtubs and showers when connected to a GFCI-protected branch circuit.

WEIGHT

MODEL NO.	SHIPPING WT.
FF100	22.8 lbs.
FF150	23.1 lbs.



PERFORMANCE RATINGS - CEILING MOUNT VENTILATORS FF100 & FF150

AMCA LICENSED PERFORMANCE RATINGS

		С	FM/SO	/SONES - AT STATIC PRESSURES (Ps - inches of H ₂ O)									NOMINAL		
MODEL NO.	NOMINAL VOLTAGE		0.0"	.10"	.125"	.250"	.375"	.50"	.625"	.750"	.875"	1.0"	NOMINAL RPM	AMPS @ 60 Hz	WATTS
			Ps	Ps	Ps	Ps	Ps	Ps	Ps	Ps	Ps	Ps			
		CFM Hor.	136	115	109	93	80	65	44	-	-	-	640	1 1	87
FF100 120 VAC	SONES Hor.	0.5	8.0	0.9	1.3	1.8	2.3	3.0	-	-	-	040	1.1	07	
FF 100	120 VAC	CFM Ver.	138	117	112	94	80	67	46	13	-	-	GEO.	1.1	87
		SONES Ver.	0.7	0.9	1.0	1.3	1.8	2.2	2.8	3.0	-	-	650		01
		CFM Hor.	181	161	157	141	132	124	114	94	62	-	710	4.0	100
FE450	400 \ / \ C	SONES Hor.	1.3	1.4	1.5	2.2	2.6	3.1	3.6	4.1	4.6	-	710	1.3	100
FF150	120 VAC	CFM Ver.	179	163	160	149	142	133	122	105	73	23	750	4.0	100
		SONES Ver.	1.4	1.6	1.6	2.0	2.5	3.0	3.3	3.6	3.9	4.2	750	1.3	100

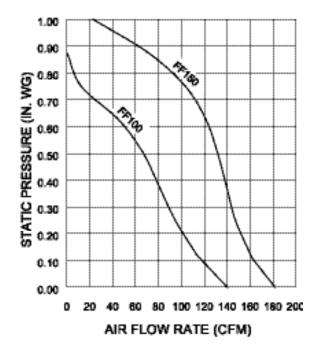
Performance ratings include the effects of inlet grill and backdraft damper in the airstream. Speed (RPM) shown is nominal. Performance is based on actual speed of test. The sound ratings shown are loudness values in fan sones at 5' (1.5m) in a hemispherical free field calculated per AMCA Std. 301. Values shown are for Installation Type B: free inlet fan sone levels. Performance shown is for Installation Type B: Free inlet, Ducted outlet.



JencoFan, div. of Soler & Palau Ventilation Group, certifies that the models shown herein are licensed to bear the AMCA Seal. The ratings shown are based on tests and procedures performed in accordance with AMCA Publication 211 (and AMCA Publication 311 if sound is also certified) and comply with the requirements of the AMCA Certified Ratings Program.

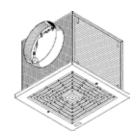


UL listed for use over bathtubs and showers when connected to a GFCI-protected branch circuit.



6393 Powers Avenue Jacksonville, Florida 32217-2298 P: 904.731.4711 / F: 904.737.8322 www.Jencofan.com

CEILING MOUNT VENTILATORS FF200, FF250 & FF300



Incredibly reliable. Unbelievably quiet. Offering the CFM choices you need at the lowest sound levels in the industry.

FEATURES

GRILL:

- · Conceals interior
- Low profile styling blends with any decor
- White polymeric

BLOWER:

- · Low RPM for quiet operation
- Resilient anti-vibration mounts
- Dynamically-balanced, polymeric, centrifugal blower wheel for quiet, efficient performance
- · Permanently lubricated, thermally protected motor
- Plug-in motor rated at 120 VAC
- Designed for continuous operation

HOUSING:

- · Rugged, 20 gauge galvanized steel
- 8" round duct connector
- 1/2" acoustic insulation inside
- May be installed in ceiling or wall (size permitting)
- 8-position mounting brackets for easy installation and greater adaptability to various mounting requirements
- Automatic backdraft damper located within duct connector
- Factory-shipped in horizontal discharge position easily converted to vertical discharge
- May be installed as an in-line ventilator with addition of accessory kit Model 981L

ACCESSORIES (purchase all separately):

- Model 981L In-line Adapter Kit
- Model RD1 Radiation Damper



JencoFan, div. of Soler & Palau Ventilation Group, certifies that the models shown herein are licensed to bear the AMCA Seal. The ratings shown are based on tests and procedures performed in accordance with AMCA Publication 211 (and AMCA Publication 311 if sound is also certified) and comply with the requirements of the AMCA Certified Ratings Program.



cULus listed for use over bathtubs and showers when connected to a GFCI-protected branch circuit.

WEIGHT

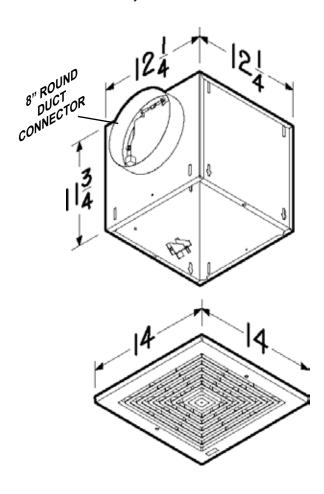
MODEL NO.	SHIPPING WT.
FF200	23.0 lbs
FF250	23.1 lbs
FF300	23.1 lbs

TYPICAL SPECIFICATION

Ventilator shall have galvanized steel housing insulated with at least 1/2" of acoustic insulation. Housing to have adjustable mounting brackets.

Automatic backdraft damper to be located within duct connector. Duct connector, blower assembly, and wiring plate shall be adjustable for either horizontal or vertical installation.

Blower unit shall be removable from housing and will have a polymeric, dynamically balanced centrifugal-type blower wheel. Motor to be permanently lubricated and mounted with resilient anti-vibration mounts. RPM not to exceed number listed for each model.



PERFORMANCE RATINGS - CEILING MOUNT VENTILATORS FF200, FF250 & FF300

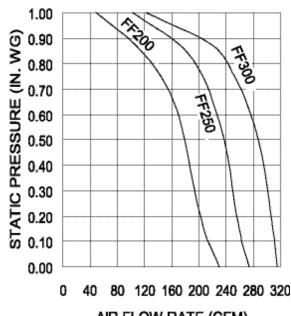
AMCA LICENSED PERFORMANCE RATINGS

		С	FM/SO	NES -	AT STAT	TIC PRE	SSURE	S (Ps -	inches	of H ₂ O)					
MODEL NO.	NOMINAL VOLTAGE		0.0"	.10"	.125"	.250"	.375"	.50"	.625"	.750"	.875"	1.0"	NOMINAL RPM	AMPS @ 60 Hz	WATTS
			Ps	Ps	Ps	Ps	Ps	Ps	Ps	Ps	Ps	Ps			
		CFM Hor.	231	214	210	196	186	177	165	144	113	51	740	1.8	127
FE200	FF200 120 VAC	SONES Hor.	1.6	1.8	1.7	2.3	2.9	3.5	4.1	4.9	5.3	5.3	740	1.0	127
FF200		CFM Ver.	224	210	207	197	187	179	167	144	99	41	760	1.8	107
		SONES Ver.	1.5	1.8	2.0	2.3	2.7	3.4	4.0	4.5	5.1	5.2	760	1.0	127
		CFM Hor.	272	261	259	250	242	233	218	201	165	99	830	2.1	166
FE050	400 \ / \ C	SONES Hor.	2.1	2.3	2.2	2.9	3.3	3.9	4.4	4.8	5.5	5.8		2.1	100
FF250	120 VAC	CFM Ver.	269	261	259	253	248	239	224	203	171	101	000	0.4	100
		SONES Ver.	2.3	2.6	2.7	3.0	3.3	3.7	4.2	4.7	5.4	5.6	860	2.1	166
		CFM Hor.	312	309	308	303	296	287	273	254	219	125	005	2.6	212
FE200	400 \ / 4 C	SONES Hor.	2.8	2.9	2.9	3.3	3.5	3.9	4.3	4.7	5.1	5.6	905	2.6	212
FF300	120 VAC	CFM Ver.	319	314	313	306	299	288	274	251	219	120	040	2.6	212
		SONES Ver.	2.6	2.9	3.0	3.4	3.6	3.9	4.4	4.7	5.0	5.5	940		

Performance ratings include the effects of inlet grill and backdraft damper in the airstream. Speed (RPM) shown is nominal. Performance is based on actual speed of test. The sound ratings shown are loudness values in fan sones at 5' (1.5m) in a hemispherical free field calculated per AMCA Std. 301. Values shown are for Installation Type B: free inlet fan sone levels. Performance shown is for Installation Type B: Free inlet, Ducted outlet.







NcoFa

Jacksonville, Florida 32217-2298 P: 904.731.4711 / F: 904.737.8322 www.Jencofan.com

CEILING MOUNT VENTILATORS FF400, FF500 & FF700

Incredibly reliable. Unbelievably quiet. Offering the CFM choices you need at the lowest sound levels in the industry.

FEATURES

GRILL:

- Conceals interior
- · Low profile styling blends with any decor
- Metal, finished with white painted enamel

- Low RPM for quiet operation
- · Resilient anti-vibration mounts
- · Balanced, polymeric, centrifugal blower wheel for quiet, efficient performance
- Permanently lubricated, thermally protected motor
- Plug-in motor rated at 120 VAC
- Designed for continuous operation

HOUSING:

- Rugged, 20 gauge galvanized steel
 4½" x 18½" duct connector
 1/2" acoustic insulation inside

- May be installed in ceiling or wall (size permitting)
- 8-position mounting brackets for easy installation and greater adaptability to various mounting requirements
- Automatic backdraft damper located within duct connector
- · Factory-shipped in horizontal discharge position converted to vertical discharge
- May be installed as an in-line ventilator with addition of accessory kit Model 982L

ACCESSORIES (purchase all separately):

- Model 423 Transition (4½" x 18½" to 10 round)
- Model RD2 Radiation Damper



JencoFan, div. of Soler & Palau Ventilation Group, certifies that the models shown herein are licensed to bear the AMCA Seal. The ratings shown are based on tests and procedures performed in accordance with AMCA Publication 211 (and AMCA Publication 311 if sound is also certified) and comply with the requirements of the AMCA Certified Ratings Program.



use over bathtubs and showers when connected to a GFCI-protected branch circuit

WEIGHT

MODEL NO.	SHIPPING WT.
FF400	33.8 lbs
FF500	33.8 lbs
FF700	33.9 lbs

SPECIFICATION SHEET

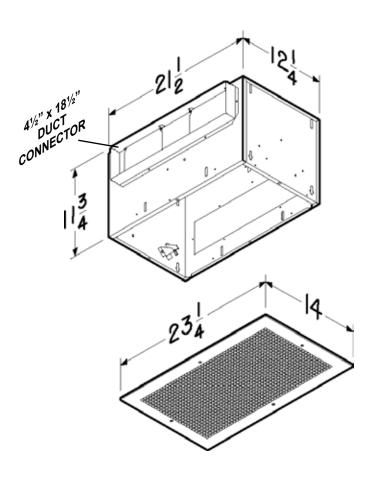


TYPICAL SPECIFICATION

Ventilator shall have galvanized steel housing insulated with at least 1/2" of acoustic insulation. Housing to have adjustable mounting brackets.

Automatic backdraft damper to be located within duct connector. Duct connector, blower assembly, and wiring plate shall be adjustable for either horizontal or vertical installation.

Blower unit shall be removable from housing and will have a polymeric, balanced centrifugal-type blower wheel. Motor to be permanently lubricated and mounted with resilient anti-vibration mounts. RPM not to exceed number listed for each model.





PERFORMANCE RATINGS - CEILING MOUNT VENTILATORS FF400, FF500 & FF700

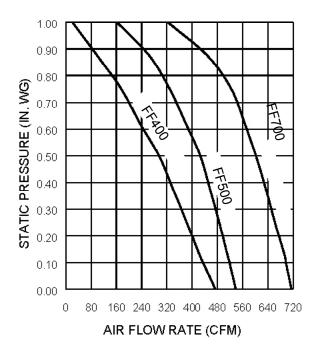
AMCA LICENSED PERFORMANCE RATINGS

		С	FM/SO	NES -	AT STAT	TIC PRE	SSURE	S (Ps -	inches	of H ₂ O)					
MODEL NO.	NOMINAL VOLTAGE		0.0"	.10"	.125"	.250"	.375"	.50"	.625"	.750"	.875"	1.0"	NOMINAL RPM	AMPS @ 60 Hz	WATTS
			Ps	Ps	Ps	Ps	Ps	Ps	Ps	Ps	Ps	Ps			
		CFM Hor.	480	442	434	388	344	299	229	182	114	-	735	1.4	146
FE400	FF400 120 VAC	SONES Hor.	2.0	2.4	2.3	2.8	3.3	3.8	4.5	4.8	5.4	-	733	1.4	140
FF400		CFM Ver.	467	428	416	378	335	291	237	170	85	8	755	1.4	146
		SONES Ver.	2.3	2.6	2.6	3.0	3.5	4.0	5.1	5.5	5.7	5.9	755	1.4	140
		CFM Hor.	538	520	514	491	463	434	389	339	282	186	810	2.2	232
	120 VAC	SONES Hor.	3.0	3.1	3.3	3.6	4.0	4.4	5.0	5.7	6.2	6.7	010	2.2	232
FF500	120 VAC	CFM Ver.	539	517	512	481	451	418	367	319	247	137	065		232
		SONES Ver.	2.9	3.1	3.2	3.4	3.8	4.2	4.8	5.9	6.3	6.4	865	2.2	232
		CFM Hor.	722	704	701	667	640	607	571	534	453	333	960	2.9	313
FF700	120 VAC	SONES Hor.	4.5	4.6	4.7	4.8	5.0	5.2	5.6	6.2	7.1	7.2	960	2.9	313
FF/00	120 VAC	CFM Ver.	708	691	687	658	628	597	560	515	444	312	005	2.9	313
		SONES Ver.	5.2	5.0	5.0	5.7	5.8	6.1	6.4	7.4	7.1	7.6	985		

Performance ratings include the effects of inlet grill and backdraft damper in the airstream. Speed (RPM) shown is nominal. Performance is based on actual speed of test. The sound ratings shown are loudness values in fan sones at 5' (1.5m) in a hemispherical free field calculated per AMCA Std. 301. Values shown are for Installation Type B: Free inlet fan sone levels. Performance shown is for Installation Type B: Free inlet, Ducted outlet.







6393 Powers Avenue Jacksonville, Florida 32217-2298 P: 904.731.4711 / F: 904.737.8322 www.Jencofan.com

CEILING MOUNT VENTILATORS FF900 & FF1500

Incredibly reliable. Unbelievably quiet. Offering the CFM choices you need at the lowest sound levels in the industry.

FEATURES

GRILL:

- · Conceals interior
- Low profile styling blends with any decor
- Metal, finished with white painted enamel

BLOWER:

- · Low RPM for quiet operation
- · Resilient anti-vibration mounts
- Dynamically-balanced, polymeric, centrifugal blower wheel for quiet, efficient performance
- Permanently lubricated, thermally protected motor
- Plug-in motor rated at 120 VAC
- Designed for continuous operation

HOUSING:

- · Rugged, 20 gauge galvanized steel
- 1/2" acoustic insulation inside
- May be installed in ceiling or wall (size permitting)
- 8-position mounting brackets for easy installation and greater adaptability to various mounting requirements
- Automatic backdraft damper located within duct connector
- Factory-shipped in horizontal discharge position for 8" x 12" ductwork
- May be converted to vertical discharge
- May be installed as an in-line ventilator with addition of accessory kit Model 983L

ACCESSORIES (purchase all separately):

- Model T81212 Transition (8" x 12" to 12" round)
- Model RD3 Radiation Damper



JencoFan, div. of Soler & Palau Ventilation Group, certifies that the models shown herein are licensed to bear the AMCA Seal. The ratings shown are based on tests and procedures performed in accordance with AMCA Publication 211 (and AMCA Publication 211 (and AMCA Publication 311 if sound is also certified) and comply with the requirements of the AMCA Certified Ratings Program.



cULus listed for use over bathtubs and showers when connected to a GFCI-protected branch circuit.

WEIGHT

MODEL NO.	SHIPPING WT.
FF900	64.2 lbs
FF1500	64.3 lbs

SPECIFICATION SHEET

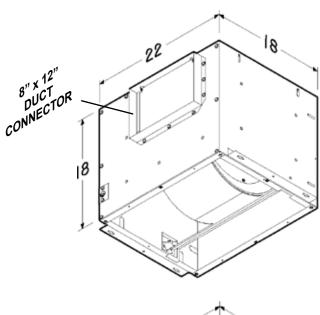


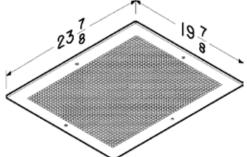
TYPICAL SPECIFICATION

Ventilator shall have galvanized steel housing insulated with at least 1/2" of acoustic insulation. Housing to have adjustable mounting brackets.

Automatic backdraft damper to be located within duct connector. Duct connector, blower assembly and wiring plate shall be adjustable for either horizontal or vertical installation.

Blower unit shall be removable from housing and will have a polymeric, centrifugal-type blower wheel. Motor to be permanently lubricated and mounted with resilient anti-vibration mounts. RPM not to exceed number listed for each model.







PERFORMANCE RATINGS - CEILING MOUNT VENTILATORS FF900 & FF1500

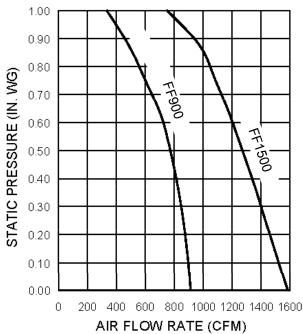
AMCA LICENSED PERFORMANCE RATINGS

			CFM/S	ONES -	AT STA	TIC PRE	SSURE	S (Ps - ir	ches of	FH ₂ O)					
MODEL NO.	NOMINAL VOLTAGE		0.0"	.10"	.125"	.250"	.375"	.50"	.625"	.750"	.875"	1.0"	NOMINAL RPM	AMPS @ 60 Hz	WATTS
			Ps	Ps	Ps	Ps	Ps	Ps	Ps	Ps	Ps	Ps			
		CFM Hor.	918	905	901	877	842	793	725	636	536	390	650	3.0	306
FF900 120 VAC	SONES Hor.	3.8	4.0	4.1	4.0	4.2	4.3	4.4	4.9	4.5	5.3	030	3.0	306	
FF900	120 VAC	CFM Ver.	909	892	885	850	807	756	695	568	440	282	CEO	3.0	200
		SONES Ver.	3.8	3.4	3.4	3.5	3.6	3.7	3.9	4.2	4.3	4.4	650		306
		CFM Hor.	1578	1526	1513	1438	1371	1285	1198	1103	1000	816	055	F 0	400
FF4500	100 \ / \ 0	SONES Hor.	8.6	8.4	8.4	8.1	7.5	7.0	6.7	6.2	5.8	5.8	955	5.0	468
FF1500 1	120 VAC	CFM Ver.	1590	1519	1502	1423	1340	1259	1176	1069	954	689	055	F 0	460
		SONES Ver.	8.5	8.4	8.4	8.1	7.9	7.5	7.2	7.1	6.9	6.5	955	5.0	468

Performance ratings include the effects of inlet grill and backdraft damper in the airstream. Speed (RPM) shown is nominal. Performance is based on actual speed of test. The sound ratings shown are loudness values in fan sones at 5' (1.5m) in a hemispherical free field calculated per AMCA Std. 301. Values shown are for Installation Type B: Free inlet fan sone levels. Performance shown is for Installation Type B: Free inlet, Ducted outlet.









IN-LINE VENTILATORS FFC100 & FFC150

Incredibly reliable. Unbelievably quiet. Offering the CFM choices you need at the lowest sound levels in the industry.

FEATURES

BLOWER:

- Low RPM for quiet operation
- Resilient anti-vibration mounts
- Dynamically-balanced, polymeric, centrifugal blower wheel for quiet, efficient performance
- · Permanently lubricated, thermally protected motor
- Plug-in motor rated at 120 VAC
- Designed for continuous operation

HOUSING:

- Rugged, 20 gauge galvanized steel
- 6" round duct connectors
- May be installed in ceiling or wall (size permitting)
- 8-position mounting brackets for easy installation and greater adaptability to various mounting requirements
- Automatic backdraft damper located within duct connector
- Factory-shipped in horizontal discharge position easily converted to vertical discharge
- Removable panel allows easy access to the motor without disturbing ductwork
- Suitable for kitchen installations



JencoFan, div. of Soler & Palau Ventilation Group, certifies that the models shown herein are licensed to bear the AMCA Seal. The ratings shown are based on tests and procedures performed in accordance with AMCA Publication 211 (and AMCA Publication 311 if sound is also certified) and comply with the requirements of the AMCA Certified Ratings Program.



WEIGHT

MODEL NO.	SHIPPING WT.
FFC100	22.9 lbs.
FFC150	22.9 lbs.

SPECIFICATION SHEET

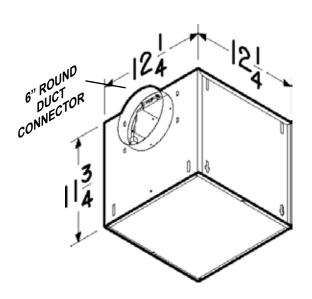


TYPICAL SPECIFICATION

Ventilator shall have galvanized steel housing. Housing to have adjustable mounting brackets and removable panel to allow access to motor without disturbing ductwork.

Automatic backdraft damper to be located within duct connector. Duct connector, blower assembly and wiring plate shall be adjustable for either horizontal or vertical installation.

Blower unit shall be removable from housing and will have a polymeric, dynamically balanced centrifugal-type blower wheel. Motor to be permanently lubricated and mounted with resilient anti-vibration mounts. RPM not to exceed number listed for each model.





PERFORMANCE RATINGS - IN-LINE VENTILATORS FFC100 & FFC150

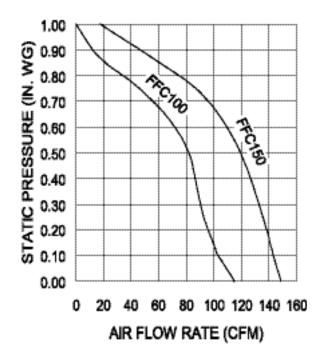
AMCA LICENSED PERFORMANCE RATINGS

MODEL	NOME	CF	M/SON	NES - A	T STAT	IC PRES	SSURES	S (Ps -	inches	of H ₂ O)			NOMINAL	41100	
MODEL NO.	NOMINAL VOLTAGE		0.0"	.10"	.125"	.250"	.375"	.50"	.625"	.750"	.875"	1.0"	NOMINAL RPM	AMPS @ 60 Hz	WATTS
			Ps	Ps	Ps	Ps	Ps	Ps	Ps	Ps	Ps	Ps			
		CFM St. Thr.	121	108	106	97	93	86	70	44	-	-	760	1.1	87
		SONES St. Thr.	0.5	0.7	0.7	1.1	1.4	1.8	2.1	2.4	-	-	700	1.1	07
FFC100	120 VAC	CFM Rt. Ang.	109	98	96	88	82	78	67	48	16	-		1.1	87
		SONES Rt. Ang.	0.5	0.8	0.8	1.2	1.6	2.0	2.3	2.5	2.8	-	780		
		CFM St. Thr.	153	148	147	140	134	125	111	91	54	-	920	1.3	100
		SONES St. Thr.	0.9	1.0	1.1	1.4	1.6	1.9	2.1	2.2	2.4	-	920	1.3	100
FFC150	120 VAC	CFM Rt. Ang.	144	138	137	131	123	114	102	83	54	17			
		SONES Rt. Ang.	1.2	1.4	1.4	1.6	1.9	2.1	2.4	2.5	2.7	2.9	950	1.3	100

Performance ratings include the effects of backdraft damper in the airstream. Speed (RPM) shown is nominal. Performance is based on actual speed of test. The sound ratings shown are loudness values in fan sones at 5' (1.5m) in a hemispherical free field calculated per AMCA Std. 301. Values shown are for Installation Type D: Ducted inlet, Ducted outlet. Ratings do not include the effect of duct end correction. Performance ratings include the effects of 18 feet of round inlet duct and, if needed, a rectangular to round duct transition in the airstream. Performance shown is for Installation Type D: Ducted inlet, Ducted outlet.



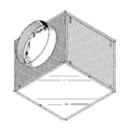






IN-LINE VENTILATORS FFC200, FFC250 & FFC300





Incredibly reliable. Unbelievably quiet. Offering the CFM choices you need at the lowest sound levels in the industry.

FEATURES

BLOWER:

- · Low RPM for quiet operation
- · Resilient anti-vibration mounts
- Dynamically-balanced, polymeric, centrifugal blower wheel for quiet, efficient performance
- Permanently lubricated, thermally protected motor
- Plug-in motor rated at 120 VAC
- Designed for continuous operation

HOUSING:

- Rugged galvanized steel
- 8" round duct connectors
- May be installed in ceiling or wall (size permitting)
- 8-position mounting brackets for easy installation and greater adaptability to various mounting requirements
- Automatic backdraft damper located within duct connector
- Factory-shipped in horizontal discharge position easily converted to vertical discharge
- Removable panel allows for easy motor access without disturbing ductwork
- Suitable for kitchen installations



JencoFan, div. of Soler & Palau Ventilation Group, certifies that the models shown herein are licensed to bear the AMCA Seal. The ratings shown are based on tests and procedures performed in accordance with AMCA Publication 211 (and AMCA Publication 311 if sound is also certified) and comply with the requirements of the AMCA Certified Ratings Program.



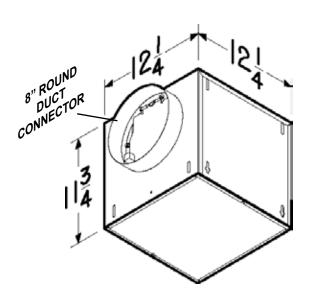
TYPICAL SPECIFICATION

Ventilator shall have galvanized steel housing. Housing to have adjustable mounting brackets and removable panel to allow motor access without disturbing ductwork.

Automatic backdraft damper to be located within duct connector. Duct connector, blower assembly and wiring plate shall be adjustable for either horizontal or vertical installation.

Blower unit shall be removable from housing and will have a polymeric, dynamically balanced centrifugal-type blower wheel. Motor to be permanently lubricated and mounted with resilient anti-vibration mounts. RPM not to exceed number listed for each model.

Air delivery shall be no less and sound levels no greater than listed for each model. All air and sound ratings shall be certified by AMCA. Units to be cULus listed.



WEIGHT

MODEL NO.	SHIPPING WT.
FFC200	23.1 lbs.
FFC250	23.2 lbs.
FFC300	23.2 lbs.



PERFORMANCE RATINGS - IN-LINE VENTILATORS FFC200, FFC250 & FFC300

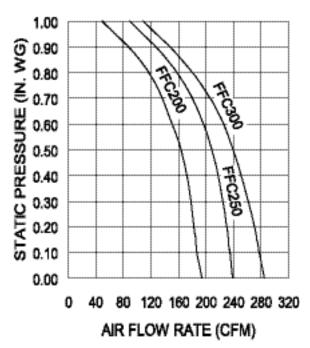
AMCA LICENSED PERFORMANCE RATINGS

MODEL	NOMINA	CF	M/SON	IES - A	T STAT	IC PRES	SSURES	6 (Ps -	inches d	of H ₂ O)			NOMBIAI	AMPS @ 60 Hz	
MODEL NO.	NOMINAL VOLTAGE		0.0"	.10"	.125"	.250"	.375"	.50"	.625"	.750"	.875"	1.0"	NOMINAL RPM		WATTS
			Ps	Ps	Ps	Ps	Ps	Ps	Ps	Ps	Ps	Ps			
		CFM St. Thr.	205	196	195	190	185	175	158	135	96	47	865	1.8	127
		SONES St. Thr.	1.7	1.9	1.9	2.1	2.3	2.4	3.0	3.3	3.4	3.4	000	1.0	127
FFC200	120 VAC	CFM Rt. Ang.	183	177	176	170	163	152	137	121	96	51			
		SONES Rt. Ang.	1.6	1.6	1.6	1.9	2.3	2.7	2.9	3.1	3.4	3.6	930	1.8	127
		CFM St. Thr.	248	245	245	241	235	224	208	183	141	84	1005	2.1	166
		SONES St. Thr.	2.0	2.3	2.3	2.6	2.8	3.2	3.4	3.6	3.9	3.8			
FFC250	120 VAC	CFM Rt. Ang.	229	224	222	214	204	193	177	157	132	95	1115	2.1	166
		SONES Rt. Ang.	2.4	2.5	2.6	2.8	3.0	3.2	3.4	3.7	3.8	3.8			
		CFM St. Thr.	300	294	293	285	274	259	243	214	168	113	1145	2.6	212
		SONES St. Thr.	2.9	3.0	3.1	3.3	3.4	3.5	3.6	3.7	4.0	3.9	1145	2.0	212
FFC300	120 VAC	CFM Rt. Ang.	270	261	259	248	234	220	200	174	146	104	1285		
		SONES Rt. Ang.	3.7	3.7	3.7	3.7	3.9	3.9	4.0	4.2	4.4	4.0		2.6	212

Performance ratings include the effects of backdraft damper in the airstream. Speed (RPM) shown is nominal. Performance is based on actual speed of test. The sound ratings shown are loudness values in fan sones at 5' (1.5m) in a hemispherical free field calculated per AMCA Std. 301. Values shown are for Installation Type D: Ducted inlet, Ducted outlet. Ratings do not include the effect of duct end correction. Performance ratings include the effects of 18 feet of round inlet duct and, if needed, a rectangular to round duct transition in the airstream. Performance shown is for Installation Type D: Ducted inlet, Ducted outlet.









SPECIFICATION SHEET



IN-LINE VENTILATORS FFC400, FFC500 & FFC700

Incredibly reliable. Unbelievably quiet. Offering the CFM choices you need at the lowest sound levels in the industry.

FEATURES

BLOWER:

- · Low RPM for quiet operation
- Resilient anti-vibration mounts
- Balanced, polymeric, centrifugal blower wheel for quiet, efficient performance
- · Permanently lubricated, thermally protected motor
- Plug-in motor rated at 120 VAC
- · Designed for continuous operation

HOUSING:

- Rugged galvanized steel
- 4½" x 18½" duct connector
- May be installed in ceiling or wall (size permitting)
- 8-position mounting brackets for easy installation and greater adaptability to various mounting requirements
- Automatic backdraft damper located within duct connector
- · Factory-shipped in horizontal discharge position
- Removable panel allows easy motor access without disturbing ductwork



JencoFan, div. of Soler & Palau Ventilation Group, certifies that the models shown herein are licensed to bear the AMCA Seal. The ratings shown are based on tests and procedures performed in accordance with AMCA Publication 211 (and AMCA Publication 311 if sound is also certified) and comply with the requirements of the AMCA Certified Ratings Program.



WEIGHT

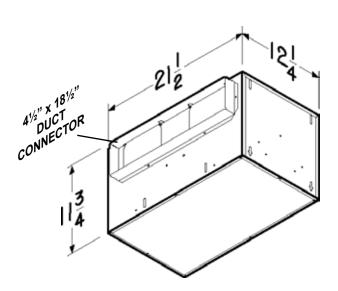
MODEL NO.	SHIPPING WT.
FFC400	33.9 lbs.
FFC500	33.9 lbs.
FFC700	34.0 lbs.

TYPICAL SPECIFICATION

Ventilator shall have galvanized steel housing. Housing to have adjustable mounting brackets and removable panel to allow motor access without disturbing ductwork.

Automatic backdraft damper to be located within duct connector. Duct connector, blower assembly and wiring plate shall be adjustable for either horizontal or vertical installation.

Blower unit shall be removable from housing and will have a polymeric, balanced, centrifugal-type blower wheel. Motor to be permanently lubricated and mounted with resilient anti-vibration mounts. RPM not to exceed number listed for each model.





PERFORMANCE RATINGS - IN-LINE VENTILATORS FFC400, FFC500 & FFC700

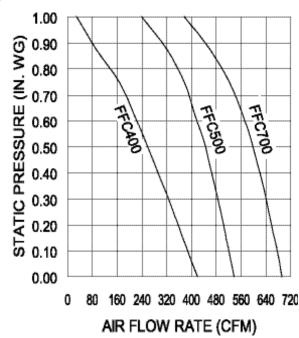
AMCA LICENSED PERFORMANCE RATINGS

MODEL		CF	M/SON	NES - A	T STAT	IC PRES	SURES	6 (Ps -	inches o	of H ₂ O)				AMPS @ 60 Hz	
MODEL NO.	NOMINAL VOLTAGE		0.0"	.10"	.125"	.250"	.375"	.50"	.625"	.750"	.875"	1.0"	NOMINAL RPM		WATTS
			Ps	Ps	Ps	Ps	Ps	Ps	Ps	Ps	Ps	Ps			
		CFM St. Thr.	450	415	406	360	313	271	223	167	90	6	775	1.4	146
		SONES St. Thr.	1.4	1.6	1.6	1.9	2.2	2.6	2.9	3.4	3.6	3.9	175	1.4	140
FFC400	120 VAC	CFM Rt. Ang.	442	415	408	372	336	296	239	193	111	28			
		SONES Rt. Ang.	1.6	1.7	1.7	2.0	2.4	2.6	3.1	3.4	3.9	4.1	875	1.4	146
	120 VAC	CFM St. Thr.	546	526	519	496	472	447	407	364	306	232	890	2.2	232
		SONES St. Thr.	2.4	2.4	3.4	3.7	3.9	3.8	3.9	4.0	4.3	4.3			
FFC500		CFM Rt. Ang.	528	516	513	494	470	446	415	389	334	247	990	2.2	232
		SONES Rt. Ang.	2.9	3.8	3.4	3.7	3.5	3.6	3.9	4.0	4.2	4.4			
		CFM St. Thr.	704	686	681	656	631	604	575	533	480	412	1090	2.9	313
		SONES St. Thr.	3.6	3.8	3.7	3.9	4.0	4.2	4.3	4.4	4.7	5.0	1090	2.9	313
FFC700	120 VAC	CFM Rt. Ang.	680	667	663	644	621	594	557	513	440	342			
		SONES Rt. Ang.	5.0	5.0	5.0	5.3	5.2	5.1	5.3	5.5	5.4	5.5	1205	2.9	313

Performance ratings include the effects of backdraft damper in the airstream. Speed (RPM) shown is nominal. Performance is based on actual speed of test. The sound ratings shown are loudness values in fan sones at 5' (1.5m) in a hemispherical free field calculated per AMCA Std. 301. Values shown are for Installation Type D: Ducted inlet, Ducted outlet. Ratings do not include the effect of duct end correction. Performance ratings include the effects of 18 feet of round inlet duct and, if needed, a rectangular to round duct transition in the airstream. Performance shown is for Installation Type D: Ducted inlet, Ducted outlet.









IN-LINE VENTILATORS FFC900 & FFC1500

Incredibly reliable. Unbelievably quiet. Offering the CFM choices you need at the lowest sound levels in the industry.

FEATURES

BLOWER:

- · Low RPM for quiet operation
- · Resilient anti-vibration mounts
- Dynamically-balanced, polymeric, centrifugal blower wheel for quiet, efficient performance
- Permanently lubricated, thermally protected motor
- Plug-in motor rated at 120 VAC
- Designed for continuous operation

HOUSING:

- Rugged galvanized steel
- May be installed in ceiling or wall (size permitting)
- 8-position mounting brackets for easy installation and greater adaptability to various mounting requirements
- Automatic backdraft damper located within duct connector
- Factory-shipped in horizontal discharge position for 8" x 12" ductwork
- · May be converted to vertical discharge



JencoFan, div. of Soler & Palau Ventilation Group, certifies that the models shown herein are licensed to bear the AMCA Seal. The ratings shown are based on tests and procedures performed in accordance with AMCA Publication 211 (and AMCA Publication 311 if sound is also certified) and comply with the requirements of the AMCA Certified Ratings Program.



WEIGHT

MODEL NO.	SHIPPING WT.
FFC900	64.4 lbs.
FFC1500	64.5 lbs.

SPECIFICATION SHEET

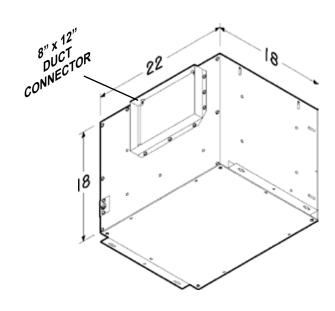


TYPICAL SPECIFICATION

Ventilator shall have galvanized steel housing. Housing to have adjustable mounting brackets.

Automatic backdraft damper to be located within duct connector. Duct connector, blower assembly and wiring plate shall be adjustable for either horizontal or vertical installation.

Blower unit shall be removable from housing and will have a metal, centrifugal-type blower wheel. Motor to be permanently lubricated and mounted with resilient anti-vibration mounts. RPM not to exceed number listed for each model.



PERFORMANCE RATINGS - IN-LINE VENTILATORS FFC900 & FFC1500

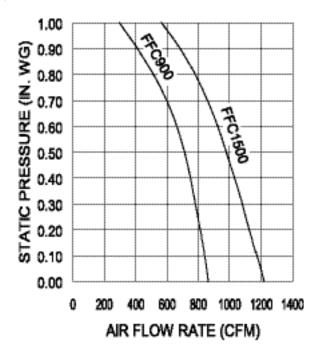
AMCA LICENSED PERFORMANCE RATINGS

		CI	FM/SON	IES - AT	STATIO	C PRES	SURES	(Ps - ir	nches o	f H ₂ O)			NOMINAL	AMDO	
MODEL NO.	NOMINAL VOLTAGE		0.0"	.10"	.125"	.250"	.375"	.50"	.625"	.750"	.875"	1.0"	NOMINAL RPM	AMPS @ 60 Hz	WATTS
			Ps	Ps	Ps	Ps	Ps	Ps	Ps	Ps	Ps	Ps			
		CFM St. Thr.	930	902	894	853	807	754	685	587	442	300	810	3.0	306
	120 VAC	SONES St. Thr.	3.7	3.8	3.8	3.8	3.7	3.8	3.9	4.0	4.0	4.1		3.0	300
FFC900		CFM Rt. Ang.	795	778	772	743	709	668	613	527	432	291	755	3.0	306
		SONES Rt. Ang.	4.3	4.5	4.4	4.6	4.4	4.2	4.1	4.3	4.2	4.3			
		CFM St. Thr.	1275	1228	1214	1152	1092	1029	958	871	764	631	1055	5.0	468
FFC1500		SONES St. Thr.	6.8	6.8	6.7	6.5	6.3	6.0	6.0	6.0	6.0	6.1	1055	5.0	400
	120 VAC	CFM Rt. Ang.	1160	1117	1106	1051	998	928	856	769	657	499			
		SONES Rt. Ang.	7.9	7.8	7.9	7.4	7.1	6.8	6.3	5.9	5.4	5.4	1020	5.0	468

Performance ratings include the effects of backdraft damper in the airstream. Speed (RPM) shown is nominal. Performance is based on actual speed of test. The sound ratings shown are loudness values in fan sones at 5' (1.5m) in a hemispherical free field calculated per AMCA Std. 301. Values shown are for Installation Type D: Ducted inlet, Ducted outlet. Ratings do not include the effect of duct end correction. Performance ratings include the effects of 18 feet of round inlet duct and, if needed, a rectangular to round duct transition in the airstream. Performance shown is for Installation Type D: Ducted inlet, Ducted outlet.









IN-LINE VENTILATORS FFC2000 & FFC3500

Incredibly reliable. Unbelievably quiet. Offering the CFM choices you need.

FEATURES

BLOWER:

- Low RPM for quiet operation
- · Resilient anti-vibration mounts
- Dynamically-balanced, metal, centrifugal blower wheels for quiet, efficient performance
- Permanently lubricated, thermally protected motor
- Plug-in motor rated at 120 VAC (Model FFC3500 -240 VAC)
- · Designed for continuous operation

HOUSING:

- · Rugged galvanized steel
- May be installed in ceiling or wall (size permitting)
- Acoustic insulation inside
- 8-position mounting brackets for easy installation and greater adaptability to various mounting requirements
- Factory-shipped in horizontal discharge position may be converted to vertical discharge

ACCESSORIES:

For Model FFC2000:

- Model G102 Grill Kit for ceiling applications
- Model D100 Damper Kit with twin backdraft flaps
- Model V104 Vibration Damper Hangers 4 per set For Model FFC3500:
- Model G103 Grill Kit for ceiling applications
- Model D101 Damper Kit with twin backdraft flaps
- Model V104 Vibration Damper Hangers 4 per set



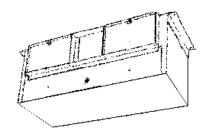
JencoFan, div. of Soler & Palau Ventilation Group, certifies that the models shown herein are licensed to bear the AMCA Seal. The ratings shown are based on tests and procedures performed in accordance with AMCA Publication 211 (and AMCA Publication 311 if sound is also certified) and comply with the requirements of the AMCA Certified Ratings Program.



WEIGHT

MODEL NO.	SHIPPING WT.
FFC2000	89.0 lbs.
FFC3500	144.0 lbs.

SPECIFICATION SHEET

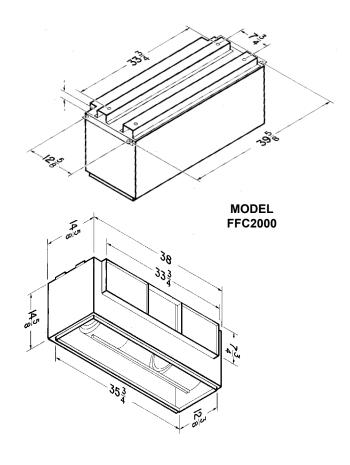


TYPICAL SPECIFICATION

Ventilator shall have galvanized steel housing lined with acoustic insulation. Housing to have adjustable mounting brackets.

Automatic backdraft dampers to be located within duct connector. Duct connector, blower assembly and wiring plate shall be adjustable for either horizontal or vertical installation.

Blower unit shall be removable from housing and will have a metal, centrifugal-type blower wheels. Motor to be permanently lubricated and mounted with resilient anti-vibration mounts. RPM not to exceed number listed for each model.





PERFORMANCE RATINGS - IN-LINE VENTILATORS FFC2000 & FFC3500

AMCA LICENSED PERFORMANCE RATINGS

		c	FM/SO	NES - A	T STATI	C PRES	SSURES	6 (Ps - i	nches c	of H ₂ O)					
MODEL NO.	NOMINAL VOLTAGE		0.0"	.10"	.125"	.250"	.375"	.50"	.625"	.750"	.875"	1.0"	NOMINAL RPM	AMPS @ 60 Hz	WATTS
			Ps	Ps	Ps	Ps	Ps	Ps	Ps	Ps	Ps	Ps			
		CFM St. Thr.	1891	1803	1791	1657	1508	1347	1165	808	284	-	965	5.8	590
	120 VAC	SONES St. Thr.	10.3	9.8	9.4	9.0	8.6	9.1	8.9	7.0	6.7	-	903	5.6	390
FFC2000		CFM Rt. Ang.	2070	1931	1898	1769	1609	1424	1314	795	288	-	1020	5.8	635
		SONES Rt. Ang.	11.1	10.3	10.1	9.7	9.4	9.2	8.5	7.0	6.7	-			
		CFM St. Thr.	3605	3498	3452	3278	3073	2893	2679	2429	2093	1693	1105	5.4	1204
		SONES St. Thr.	15.3	14.8	14.5	14.1	13.1	12.8	12.1	11.8	11.9	10.8	1105	5.4	1204
FFC3500	240 VAC	CFM Rt. Ang.	3868	3714	3696	3537	3356	3168	2951	2671	2384	2005			1205
		SONES Rt. Ang.	14.6	14.2	14.2	13.3	12.8	12.5	11.6	11.4	11.4	13.4	1110	5.4	

Performance ratings do not include the effects of appurtenances in the airstream. Speed (RPM) shown is nominal. Performance is based on actual speed of test. The sound ratings shown are loudness values in fan sones at 5' (1.5m) in a hemispherical free field calculated per AMCA Std. 301. Values shown are for Installation Type D: Ducted inlet, Ducted outlet. Ratings do not include the effect of duct end correction. Performance shown is for Installation Type D: Ducted inlet, Ducted outlet.





